

Copyright © 2017 Patsy McGirl, LLC., All Rights Reserved.

No part of this publication may be reproduced, distributed, or transmitted in any form or by any means, including photocopying, recording or other electronic or mechanical methods, without written permission of the publisher and writer.

This book is for entertainment purposes only. The publisher and the author of this book are not responsible in any manner whatsoever for any adverse effects arising directly or indirectly as a result of information in this book.





Your Pet's Local Farmers Market®

Phone: 832-437-0401 Grooming: 832-457-2889

Located in the Spec's Shopping Center on Mason Rd. at Highland Knolls

> 1644 S. Mason Rd. Katy, TX 77450

🐝 www.PatsysPetMarket.com ¥

g+ 🔊

F







PATSY'S STUFFIN' TIPS	1
SOLUTIONS VEGETARIAN	3 11
PROTEIN PACKED	25
FOR KTCKS & PUPPY DOG I TCKS	49

🕻 www.PatsysPetMarket.com






Patsy's Stuffin

- 1. Add all ingredients into a plastic resealable bag. Make sure to seal your bag and press out any air. Mash the closed bag full of ingredients with your hands until all the lumps are gone and the consistency is smooth.
- 2. Cut off one corner tip of the bag. Keep the hole fairly small about a quarter of an inch. You'll squeeze the stuffin' out of the bag similar to an icing bag.
- 3. Hold your Kong[®] or bone upright. An easy way to do this is to place the Kong[®] or bone inside a coffee cup, glass or jar with the largest opening at the top.
- 4. Put a few pieces of kibble inside the Kong® to seal the smaller opening.
- 5. Squeeze the ingredients slowly inside the Kong[®] or bone and fill it up to the top.
- 6. You can add a few more pieces of kibble or wedge a mini carrot, a dog biscuit, or something similar inside the Kong[®] to plug up the larger opening.
- 7. You can offer this to your dog immediately; however, we highly suggest you place the entire coffee mug inside your freezer for 2 hours or overnight. You can also create a week's worth at a time and place them inside a gallon sized plastic bag. That way when you leave for the day you can toss your dog a special treat to ensure they will have hours of entertainment inside their crate.
- 8. If you are worried about food getting on your rugs or couch please have your dog enjoy their stuffed Kong[®] on tile floor.
- 9. Another great thing about a Kong® is you can toss them in the dishwasher.
- **Bonus Tip keep a plastic bag in your fridge for any healthy leftovers such as spinach, fruit, veggies, meats, Cheerios that drop on the counter, and canned tuna juice, etc. These items can be used when stuffing your Kong[®] or a bone.

Patsy says, "There is nothing wrong with offering your dog people food – just don't add it to their dog food bowl, and choose items you would find on a salad bar."

www.PatsysPetMarket.com





SOLUTIONS



🐝 www.PatsysPetMarket.com 🐇

SOLUTIONS - Sensitive Stomach



SOLUTIONS - Sensitive Stomach



SOLUTIONS - Hip and Joint

Healthy Hips Patsy's Stuffin' RecipeTM



1 Primal Turkey & Sardine Nugget 1 Zuke's Hip Action Treat 4 Vital Essentials FD Minnows Dash of turmeric 1 pump of Grizzly Salmon or Pollock Oil 3 tbsp of Primal Goat Milk

Top it off by stuffing it with Stay on the Porch Shark Bark to seal the ends

🗱 www.PatsysPetMarket.com 📽

SOLUTIONS – Skin and Coat

Skin So Soft

Patsy's Stuffin' Recipe™

Ingredients:

1 Primal FD Turkey & Sardine Nugget

4 Vital Essential FD minnows

 $\frac{1}{4}$ tsp organic coconut oil

3 tbsp of Primal Goat Milk

Top it off by stuffing it with one fresh Capelin fish to seal the ends

🐝 www.PatsysPetMarket.com 📽

SOLUTIONS - Allergies

Allergy Buster Patsy's Stuffin' RecipeTM

Ingredients:

1 Primal FD Duck Nugget

 $\frac{1}{4}$ cup of Fruitables Canned Pumpkin

1 tsp of local honey

8

3 tbsp of Primal Goat Milk

Top it off by stuffing it with a Honey & Garlic Duck Foot to seal the ends

🗱 www.PatsysPetMarket.com 📽

SOLUTIONS - Low Fat

waist watchers

Patsy's Stuffin' Recipe™



Zuke's Mini Reward Treats (Just 3 calories or less each)

Leftover veggies

 $\frac{1}{2}$ cup of non-fat yogurt or $\frac{1}{2}$ cup unsweetened applesauce

Top it off by stuffing it with Old Mother Hubbard Low Fat Treats to seal the ends

🗱 www.PatsysPetMarket.com 📽







🐝 www.PatsysPetMarket.com 🐇

12

Spinach Soufflé

Patsy's Stuffin' Recipe™

Ingredients:

¹/₄ cup of raw spinach leaves
1 organic scrambled egg
1 tbsp of cottage cheese
Dash of turmeric
3 tbsp of Primal Goat Milk

Top it off by stuffing it with Old Mother Hubbard Vegg'n Treats to seal the ends

🐝 www.PatsysPetMarket.com 📽

Green Machine

Patsy's Stuffin' Recipe™



 $\frac{1}{4}$ cup of raw spinach leaves or any leftover green salad (without dressing)

 $\frac{1}{2}$ cup unsweetened applesauce

3 tbsp of Primal Goat Milk

Top off each end with a celery slice and seal the ends with $\frac{1}{4}$ tsp peanut butter

🐝 www.PatsysPetMarket.com 📽

Sweet Potato Soufflé

Patsy's Stuffin' Recipe™



Slice/dice a leftover sweet potato from last night's dinner

Dash of cinnamon

14

3 tbsp of Primal Goat Milk

Top off with two Sam's Yams Sweet Potato Bichon Fries to seal the ends

🐝 www.PatsysPetMarket.com 📽



Patsy's Stuffin' Recipe™



¹/₄ cup of your dog's favorite kibble
1 tbsp of cottage cheese
¹/₂ cup unsweetened applesauce
Dash of cinnamon
3 tbsp of Primal Goat Milk
Top it off by stuffing it with apple
slices to seal the ends

🐝 www.PatsysPetMarket.com 📽







🐝 www.PatsysPetMarket.com 🐇



🐝 www.PatsysPetMarket.com 📽

Banana Popsicle

Patsy's Stuffin' Recipe™



 $\frac{1}{4}$ scoop Stella & Chewy's Meal Mixer SuperBlends – any recipe

¹/₂ banana

1 tsp of local honey

Dash of cinnamon

3 tbsp of Primal Goat Milk

🐝 www.PatsysPetMarket.com ¥

Honey & Oats Patsy's Stuffin' Recipe™



¹/₄ scoop Stella & Chewy's Meal Mixer SuperBlends – any recipe

 $\frac{1}{4}$ cup cooked plain oatmeal

1 tsp of local honey

20

Dash of cinnamon and turmeric

3 tbsp of Primal Goat Milk

🗱 www.PatsysPetMarket.com 📽







¹/₄ scoop Stella & Chewy's Meal Mixer SuperBlends – any recipe

¹/₂ banana

22

 $\frac{1}{4}$ cup of fresh strawberries and blueberries

A tsp of local honey

 $\frac{1}{2}$ cup organic plain yogurt or 3 tbsp of Primal Goat Milk

Top it off by stuffing it with Old Mother Hubbard Bacon Treats to seal the ends

🗱 www.PatsysPetMarket.com 📽

FARM

Blueberry Hill Patsy's Stuffin' Recipe™



 $\frac{1}{4}$ scoop Stella & Chewy's Meal Mixers SuperBlends – any recipe

 $\frac{1}{4}$ cup plain (unsweetened) yogurt

 $\frac{1}{4}$ cup blueberries

3 Brother Barkery Bandit's Blueberry Treats, crushed

Top it off each end with $\frac{1}{2}$ Brother Barkery Bandit's Blueberry Treat to seal the ends

🗱 www.PatsysPetMarket.com 📽







🐝 www.PatsysPetMarket.com 🐇

Hawaiian Luau

Patsy's Stuffin' Recipe™

Ingredients:

1 Primal FD Pork Nugget ¹/₄ cup Fruitables Canned Pumpkin

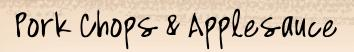
 $\frac{1}{4}$ cup unsweetened applesauce

🗄 tsp organic coconut oil

26

3 tbsp of Primal Goat Milk

🐝 www.PatsysPetMarket.com 📽

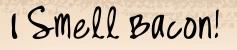


Patsy's Stuffin' Recipe™



Primal FD Pork Nugget
 cup unsweetened applesauce
 Leftover steamed vegetables
 Dash of cinnamon
 tbsp of Primal Goat Milk
 Top it off by stuffing it with apple
 slices to seal the ends

🐝 www.PatsysPetMarket.com 📽



Patsy's Stuffin' Recipe™

Ingredients:

1 Primal FD Pork Nugget

 $\frac{1}{4}$ cup of your favorite healthy kibble

3 tbsp of Primal Goat Milk

Top off each end with Dog Bark Naturals Bacon Bark

🐝 www.PatsysPetMarket.com 📽

Green Eggs & Ham Patsy's Stuffin' Recipe™



1 Primal FD Pork Nugget

1 boiled organic egg cut into slices

 $\frac{1}{4}$ cup of raw spinach leaves

3 tbsp of Primal Goat Milk

Top it off by stuffing it with Stay on the Porch Bacon Bark to seal the ends

🗱 www.PatsysPetMarket.com 📽

Rise & Shine

Patsy's Stuffin' RecipeTM



1 Primal FD Pork Nugget

 $\frac{1}{4}$ cup unsweetened applesauce

1 scrambled organic egg

30

3 tbsp of Primal Goat Milk

Top it off by stuffing it with Old Mother Hubbard Bacon & Cheez to seal the ends

🗱 www.PatsysPetMarket.com 📽

Frank & Beans

Patsy's Stuffin' Recipe™


Ingredients:

1 Primal FD Pork Nugget ¹/₄ cup garbanzo beans Dash of turmeric ¹/₄ cup Fruitables Broth Bowls Gravy

1 small all beef hot dog, cut into slices

Top it off by stuffing it with Stay on the Porch Bacon Bark to seal the ends

🗱 www.PatsysPetMarket.com 📽



Patsy's Stuffin' Recipe™



1 Primal FD Chicken Nugget ¹/₄ cup Fruitables Canned Pumpkin or leftover mashed potatoes Handful of leftover green beans 3 tbsp of Primal Goat Milk

Top it off by stuffing it with Old Mother Hubbard Chicken & Apple Treats to seal the ends

🗱 www.PatsysPetMarket.com 📽

Chicken Pot Pie

Patsy's Stuffin' Recipe™

Ingredients:

1 Primal FD Chicken Nugget

K9 Granola FD Green Beans or Carrots and/or leftover steamed veggies

3 tbsp of Primal Goat Milk

Top off each end with a mini carrot to seal the ends

🗱 www.PatsysPetMarket.com 📽



Patsy's Stuffin' Recipe™

Ingredients:

1 Primal FD Chicken Nugget [‡] cup Fruitables Chicken Broth Bowls [‡] frozen or canned peas

Dash of turmeric

34

Top it off by stuffing it with Stay on the Porch Chicken Bark to seal the ends

🐝 www.PatsysPetMarket.com 📽

Deviled Egg Patsy's Stuffin' Recipe™

Ingredients:

1 Primal FD Chicken Nugget 1 boiled egg cut into slices Dash of turmeric 3 tbsp of Primal Goat Milk Top it off each end with ½ Chicken or Duck Sausage to seal the ends

🐝 www.PatsysPetMarket.com 📽

Friday Fish Fry Patsy's Stuffin' Recipe^M

Ingredients:

1 Primal FD Turkey & Sardines Nugget

4 Vital Essential FD Minnows

 $\frac{1}{4}$ cup leftover mashed potato

3 tbsp of Primal Goat Milk

36

Top it off by stuffing it with one fresh Capelin fish

🗱 www.PatsysPetMarket.com 📽

Omega's A Plenty Patsy's Stuffin' Recipe™



 Primal FD Turkey & Sardine Nugget
 Vital Essential FD Minnows or leftover fish from last nights dinner
 pump of Grizzly Salmon or Pollock Oil
 tsp organic coconut oil
 tbsp of Primal Goat Milk
 Top it off by stuffing it with one fresh Capelin fish or Salmon Skins

🐝 www.PatsysPetMarket.com 🐇

Cajun Turducken

Patsy's Stuffin' Recipe™

Ingredients:

Primal FD Duck Nugget
 Primal FD Chicken Nugget
 Vital Essentials FD Turkey Giblets
 tbsp of Primal Goat Milk
 Top it off by stuffing it with Old
 Mother Hubbard Chicken & Apple
 treats to seal the ends

🗱 www.PatsysPetMarket.com 📽

Duck Duck Goose

Patsy's Stuffin' Recipe™

Ingredients:

1 Stella & Chewy's Duck Patty

¹/₄ cup Primal Goat Milk

 $\frac{1}{2}$ smashed banana

Handful of Vital Essentials Duck Nibs

Top it off by stuffing it with Roasted Honey & Garlic Duck Feet to seal the ends

🐝 www.PatsysPetMarket.com 📽



Patsy's Stuffin' Recipe™



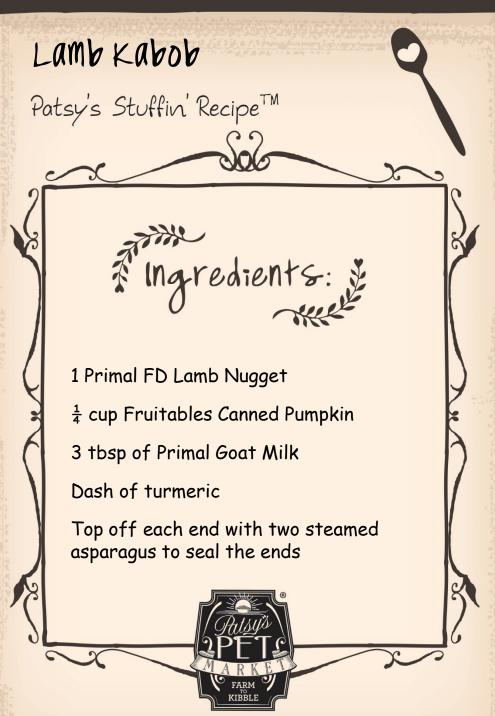
1 Primal FD Lamb Nugget

 $\frac{1}{4}$ cup plain Greek yogurt or 3 tbsp of Primal Goat Milk

Seal with1/8 tsp of organic coconut oil at each end

Top off each end with thinly cut zucchini slices

🗱 www.PatsysPetMarket.com 📽



🗱 www.PatsysPetMarket.com 📽

Surf& Turf

Patsy's Stuffin' Recipe™

Ingredients:

1 Primal FD Beef Nugget

4 Vital Essentials FD Minnows

1 pump of Grizzly Salmon or Pollock Oil

3 tbsp of Primal Goat Milk

42

Top it off each end with Stay on the Porch Shark Bark to seal the ends

🐝 www.PatsysPetMarket.com 📽



Patsy's Stuffin' Recipe™



1 Primal FD Beef Nugget

 $\frac{1}{4}$ can Fromm Gold Beef and Barley Canned Food

Dash of turmeric

 $\frac{1}{4}$ cup Fruitables Beef Broth Bowls

3 tbsp Primal Goat Milk

Top it off by stuffing it with Stay on The Porch Beef Bark to seal the ends

🐝 www.PatsysPetMarket.com 📽

Puppy Pasta Patsy's Stuffin' RecipeTM

Ingredients:

1 Primal FD Beef Nugget

 $\frac{1}{4}$ cup plain cooked leftover pasta

 $\frac{1}{4}$ cup cottage cheese

44

Top it off each end with Old Mother Hubbard Puppy Biscuit to seal the ends

🐝 www.PatsysPetMarket.com 📽





1 Primal FD Beef Nugget

 $\frac{1}{4}$ cup Fruitables Canned Pumpkin

Leftover steamed vegetables

3 tbsp of Primal Goat Milk

Top it off each end with Stay on the Porch Beef Bark to seal the ends

🐝 www.PatsysPetMarket.com 📽



Patsy's Stuffin' Recipe™

Ingredients:

1 Primal FD Venison Nugget
¹/₄ cup Fruitables Canned Pumpkin
3 tbsp of Primal Goat Milk
Top off each end with an apple slice to seal the ends

🗱 www.PatsysPetMarket.com 📽

Hunters Stew

Patsy's Stuffin' Recipe™

Ingredients:

1 Primal FD Venison Nugget

 $\frac{1}{4}$ cup Primal Goat Milk


 $\frac{1}{4}$ cup Fruitables Beef Broth Bowls

- $\frac{1}{2}$ cup mashed potato
- $\frac{1}{4}$ cup canned peas

Top it off each end with a freeze-dried turkey neck to seal the ends

🐝 www.PatsysPetMarket.com 📽







🐝 www.PatsysPetMarket.com 🐇

Game Night Slammer

Patsy's Stuffin' Recipe™



1 Primal FD Beef Nugget

¹/₂ cup of your pup's favorite healthy kibble or 3 Brinkley's Better Beer Biscuits

1 Fruitables Canned Pumpkin

50

 $\frac{1}{4}$ cup of Bowser Beer or Fruitables Broth Bowl

Top it off each end with $\frac{1}{2}$ of a turkey link to seal the ends

🐝 www.PatsysPetMarket.com 🗳





1 Primal FD Beef Nugget

3 tbsp of Primal Goat Milk

Top off each end with a carrot (to act as a candle)

Seal each end with $\frac{1}{4}$ tsp peanut butter

🗱 www.PatsysPetMarket.com 📽

Elvis Hound Dog

Patsy's Stuffin' RecipeTM



Crumble up 4 Brother's Barkery Elvis Favorites Treats

1/2 Banana

52

3 tbsp of Primal Goat Milk

Seal each end with $\frac{1}{4}$ tsp peanut butter

🐝 www.PatsysPetMarket.com 📽

Happy Holidays Patsy's Stuffin' RecipeTM

Ingredients:

1 Primal FD Beef Nugget
¹/₄ cup mashed potatoes
¹/₄ cup left over vegetables
6 fresh cranberries
Dash of cinnamon
¹/₄ cup applesauce
Top it off by stuffing it with roasted turkey to seal the ends

🐝 www.PatsysPetMarket.com 📽

About Patsy and Patsy's Pet Market

Patsy left the corporate environment in search of her dream, to strengthen the lifetime bond between pet owners and their BFF's best furry friends by providing wholesome, healthy dog and cat foods and creating fun and entertaining experiences to share. For more than 20 years, this guiding principal has allowed her to assist thousands of pet owners with pet's nutritional and dietary needs.

Previously, Ms. McGirl was the co-owner of Camp Woof, a luxury dog daycare and boarding facility in Atlanta, Georgia. The facility covered 13,000 square ft. and included not only dog day care, dog boarding, dog walking and pet sitting services, cat boarding, but also included a full retail store offering natural pet foods and provisions.

Intrigued by and finding herself passionate about nutrition and its vital role in a pet's health, Patsy decided to open CityDog Market offering natural cat and dog food to health conscious pet owners in the metropolitan Atlanta area.

In 2014, she married Alex, a 5th generation Texan, and moved to Texas where her family lives. Patsy loves being a Texan and shares the spirit of Texas Strong!

In 2015, Patsy and Alex opened their first store in Katy, TX, Patsy's Pet Market. Patsy's Pet Market is Your Pet's Local Farmers Market® filled with wholesome, healthy dog and cat foods and unique specialty items. We also offer Professional Grooming Services, Self-Serve Dog Wash Spas, Online Ordering and Express Local Delivery Service.

We provide our customers and their furry family members a thoughtful, fun and interactive shopping experience where convenience meets community. At Patsy's you'll find a 'downhome and welcoming' atmosphere unlike any other pet store which is why everyone says Patsy's is Your Pet's Local Farmers Market®. Every Friday we host our Bark 'N Wine and we always celebrate holidays with unusual flair and fun.

Come on in and let us help you find the perfect selection of foods, chews, treats, and toys for your special furry family member!

Disclaimer

Patsy's Stuffin' RecipesTM is for entertainment purposes for your pet only. The publisher and the author of these recipes are not responsible in any manner whatsoever for any adverse effects arising directly or indirectly as a result of information communicated by Patsy McGirl LLC. These recipes and the information offered is not to be used as a substitute for medical advice, diagnosis or treatment of any health condition or problem of your pet. Users of these recipes and videos should not rely on information provided for their pet's health problems. Any questions regarding your pet's health should be addressed to your own veterinarian. Statements made about products have not been evaluated by the Food and Drug Administration.

